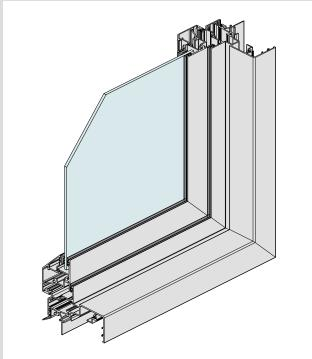

DESIGNER SERIES | SERIES 616 MAGNUM™ AWNING/CASEMENT WINDOW



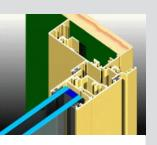


KEY FEATURES

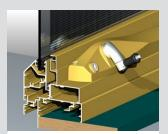
- This high performance awning/casement window has been designed to complement our existing high performance range of Designer Series windows and doors.
- The window has been tested for compliance with the relevant Australian Standards and achieved a very high water resistance, making the product suitable for most applications including multi-storey apartments.
- Low air infiltration, makes the product suitable for airconditioned buildings.
- The extra strong sashes allow large sash windows to be fabricated for high wind load areas.
- 102mm frames, mullion and transom have a soft 2mm internal radius.
- Awning sashes can be fitted with cam handles, manual chain winders, concealed electric winders or Truth[™] hardware. The winder options suit fixed flyscreen installation.
- Cyclone rated.
- Frame can be fabricated as fixed window.



The frame is 102mm thick with 40mm thick sashes that are strong enough for exposed locations. We have several sash options to choose from.



Beaded sashes will accept glass from 4mm to 24mm thick. The picture above shows a 24mm IGU in a standard 102 x 30mm frame.



The standard chain winder used on the 616 comes with a stainless steel chain and Polesium™ cover and base. These corrosion resisting features make the winder suitable for exposed locations.



Series 616 sashes are hung on heavy duty four bar stays (aluminium or stainless steel).

GENERAL

NB: Maximum panel height and width of Awning sashes are interdependent.

Max Panel Height* A/@2100mm C/ 1800mm

Max Panel Width* A/@2100h = 900w C/ 1000mm Max Glass Thickness 24mm Frame Depth

ENERGY UW Range 4.1-6.9 SHGC Range 0.14-0.65

102mm

WEATHER

Maximum Water 600 Pa.

ACOUSTICS

 4mm Float
 Rw32 (-2;-3)

 6.38mm Lam
 Rw34 (-1;-2)

 10.38mm Lam
 Rw36 (-1;-2)

 6mm/12mm/6mm
 Rw35 (-1;-3)

 10.5 VLam Hush
 Rw37 (0:-3)

 12.5 VLam Hush
 Rw38 (0:-3)



*Dimensions subject to individual site conditions. Based on awning window configuration. A = Awning Configuration. C = Casement Config. BAL-40 compliance may limit glass options. Maximum glass size for BAL-40 products is 5m² Casement Configuration is not BAL-40 compliant. vantagealuminium.com.au/616

The information contained in this product information sheet is general in nature and is not sufficient for the specification or manufacture of AWS products. Refer to your AWS Fabricator for more detailed information. AWS reserves the right to modify designs without notice.